# Alkek Library Collections and Digital Services Spring Forum 2015

Initiatives, Innovation and Upcoming Events



Ray Uzwyshyn, Ph.D. MBA MLIS Director, Collections and Digital Services

# CDS Strategic Operating Plan FY15 & FY16

- CDS moved in past year from 80% incomplete strategic plan projects in FY14 plan to 90% complete projects for FY15
- Thank you for all your efforts in day-to-day operations, projects completed and workflow process streamlining in the past year.
- Stay tuned for FY16 planning which we will begin later in the summer/early fall.

## Acquisitions Budget Proposal FY16 Return on Investment (ROI)

- Library Materials Budget proposal submitted.
   Currently rising from approximately 6.8 Million (FY15) to 7.2 million (FY16) in annual expenditures.
- As the University transitions to a research institution acquisitions expenditures becomes increasingly important.
- **Tenopir Study (2010)**: For every monetary unit invested in the libraries, the institution receives a return in grant income ranging from approximately 0.64:1 for teaching institutions to 15.54:1 for an intensive research institute.

### FY 16 Acquisitions Budget Request

SERIAL INFLATION: \$244,025 NEW STRATEGIC INITIATIVES: \$274,435 TOTAL INCREASE: \$518,460

**FY16 ACQ BUDGET:** \$7,252,736 (*FY15 \$6,734,276* )

### **New Initiatives identified for FY16:**

- 1) Online Research & Analytics Tools: New Tools to leverage and gain insight into the university's research performance and support university researchers
- **2) New Online Research Content:** Access to all of EBSCO's full-text content and Elsevier's *Scopus*
- 3) 2<sup>nd</sup> Year of Hybrid Online Tools Initiative

# Online Hybrid Research Tools Initiative Phase 2: 2015-2016









Curriculum Builder

- Renewals of dataZoa and Browzine
- 2<sup>nd</sup> Year Pilot of
   Curriculum Builder
   (Currently Free)
- Not currently renewing
   Artstor Shared-shelf



### TXU & Return on Investment: Academic Resources from 9 Academic Libraries (TXU FY16 \$6,978,301.00)

University	ROI Value	
University 1	3.44:1	
University 2	15.54:1	Highest ROI from research
University 3	1.90:1	intensive science and technology
University 4	13.16:1 <sup>1</sup>	oriented institutions
University 5	0.75:1	Lowest ROI from comprehensive
University 6	1.31:1	liberal arts <b>teaching</b> institutions without research mission
University 7	0.64:1	
University 8	1.43:1²	Middle ROI from multi-     disciplinary research institutions
University 9	5.60:1³	(Texas State emerging research
		aspirant)

University Investment in the Library, Carol Tenopir, 2010

### Acquisitions Research Tools Exploration

Scival (Elsevier)/Thomson Reuters Incites/ EBSCO Plum Analytics





Acquisitions
Collections Development

Subject Specialist Librarians

Vice chancellors of research

- ·inform strategic planning
- track research performance
- ·understand the institution's research strengths
- benchmark

Research administrators

- ·create management-level reports
- accelerate institutional and cross-institutional collaboration
- support and win large grants
- devise strategy to win large-scale grant programs
- demonstrate researchers' expertise

Department heads

- ·retain and recruit researchers
- ·gain an objective view of team performance
- benchmark
- test scenarios by creating virtual teams
- maintain accountability

Researchers

- raise visibility and highlight achievements
- expand networks
- ·locate collaborators and mentors

Top-down: evaluate research

Bottom-up: demonstrate value



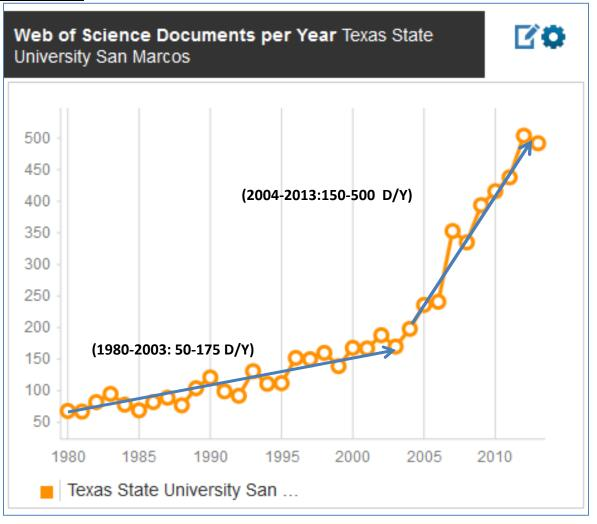
### Incites: Texas State University

Shift Towards Research Institution / Main Areas of Research

**Peer Reviewed Documents** 



InCites<sup>TM</sup>
Calibrate Your Strategic Research Vision



### Texas State vs. US University institutions Research Performance Indicators





### Performance indicators

### Outputs in Top Percentiles 🗯



Publications in top 10% most cited worldwide



Texas State University:

8.5%

United States:

17.1%

→ Analyze in more detail

### International Collaboration 🔅



Publications co-authored with Institutions in other countries



Texas State University:

29.1%

United States:

30.7%

→ Analyze in more detail

### Publications in Top Journal Percentiles 🔅



Publications in top 10% journals by SNIP ▼





Texas State University:

16.6%

United States:

27.4%

→ Analyze in more detail

### Academic-Corporate Collaboration 🔅



Publications with both academic and corporate affiliations



Texas State University:

2.5%

United States:

2.7%

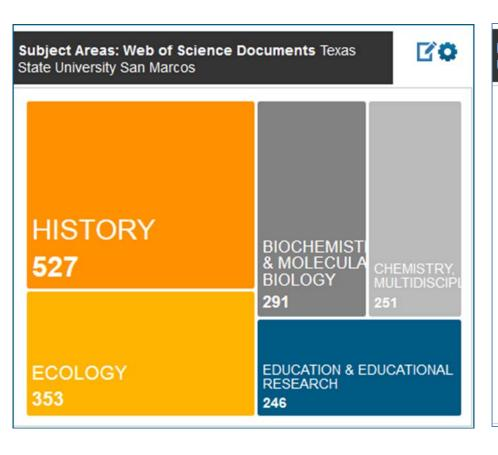
→ Analyze in more detail

# Incites: Measuring Areas of Research and Impact Factors

InCites

delivers a world of research evaluation possibilities

(Highly Cited Documents)





### **Texas State Collaboration**

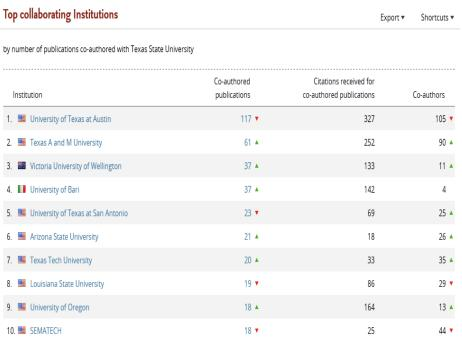
### **Grant Seeking Opportunities**

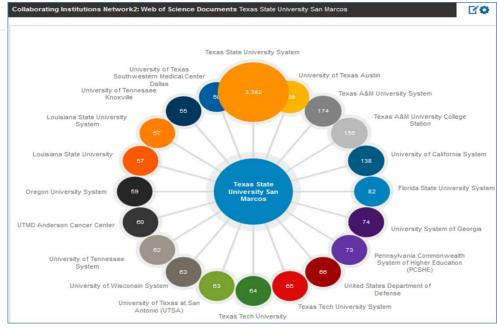


Identify expertise and enable collaboration



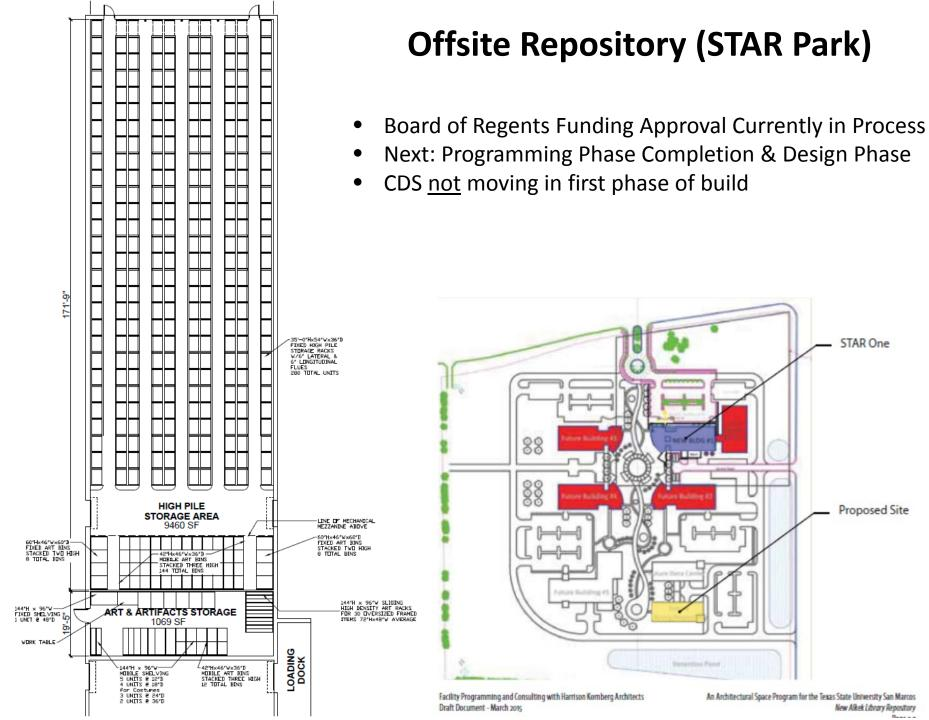






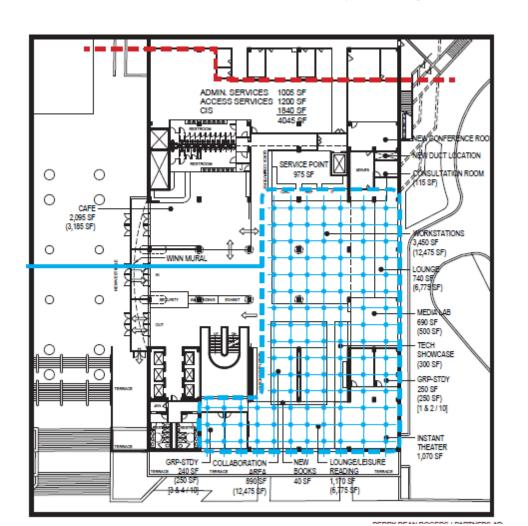
Web of Science Database

**Scopus Database** 





### **Building Infrastructure Upgrade**

Including 2<sup>nd</sup> Floor Alkek (New Power & Data Grid)
Winter 2015/Spring 2016



### Digital & Web Services FY15/FY16





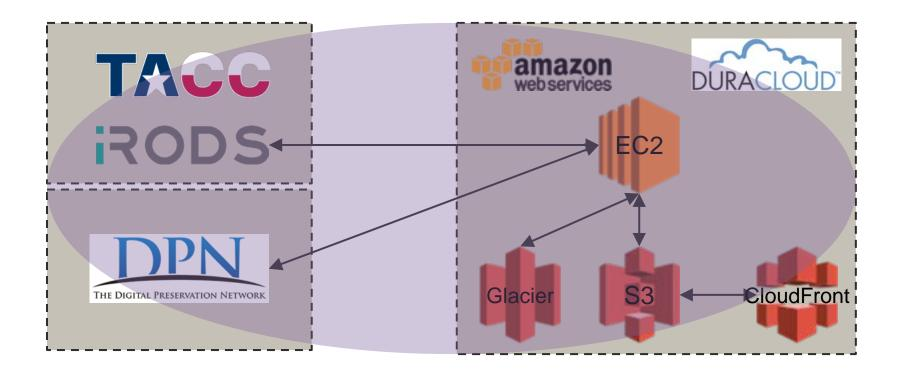
 Several New Digitization Projects Completed FY15

(<u>Pedagogs</u>, University Archives, Cormac McCarthy's Blood Meridian, Wittliff, <u>Santiago Tafolla</u>: Mexican Amer. Confederate Soldier)

- FY16 Expansion into Multimedia
  (Oral History and Video Projects: Increased Capacity,
  Lonesome Dove Dailies, Austin Film Festival Conference
  Videos)
- FY16 Expanded Programming/Metadata Capabilities
  (OCR Projects: Cormac McCarthy and Complex Back End
  Database (Metadata) to Front End Visualization
  (Mapping, Visualization, New Version of Sierra)
- FY16 Digital Preservation Projects
   (Duraspace, DPN, New Committee on Digital Preservation)

### **Long Term Digital Preservation Ecosystem**

(Partnership with Texas Digital Library)



### DPN

5 nodes UT Austin/ TPN, Stanford, Hathi, Chronopolis, AP Trust. **DuraCloud** as ingestion point for **Amazon S3** – high availability **Amazon Glacier** – cost efficient slow retrieval *iRODS* at Texas Advanced Computing Center

### **3D Printer/Scanner Services Learning Commons Fall Semester V1.0 Roll-out**




IC Mitto Build	Print Center ing, Room 3102A
512-245-8470	
The Print Center i	is a service bureau for Art and Design faculty and students.
Payment	
· Try to predict h	now much printing you will need for a project or for the semester.
<ul> <li>Students must</li> </ul>	pre-pay for prints at the JCK cashier's window (cash only).
<ul> <li>Bring your rece</li> </ul>	eipt back to the ADRC and they will set up your account.
A record of you	ur balance will be kept at the Center. ish to use the Print Center must make arrangements with
the School Dire	
Printing your d	documents
• The Print Cente	er staff will not prepare or edit your files for you.
· They will not ra	asterize or outline your type.
<ul> <li>Any file present</li> </ul>	nted in a PDF format will be printed from Photoshop. Inters are set up in sRGB. The printers are set to print from this
Our Epson print     profile using the	the papers we carry.
Printing Option	ns
EPSON R3880	
8.5" x 11"	\$3.00 Premium Presentation Paper (Matte)
	\$1.50 if you provide paper, Epson Inkjet (Matte) only
13" x 19"	\$7.00 Premium Presentation Paper (Matte)
	\$3.50 if you provide paper, Epson Inkjet (Matte) only
EPSON STYLUS	PRO 7800 (for oversized printing)
Doubleweight I	Matte paper only, \$.04 per square inch, provide borders on all sides
Example: One 16	6" x 20" print would be calculated as: 17" x 24" x 5.04 = \$16.32
<ul> <li>For best result</li> </ul>	ts on the 7800, use Photoshop files. gn or Illustrator files as a PhotoShop EPS and open them in
Photoshop to	rasterize them.
	o a 24-inch wide Photoshop document using the height of your
file plus 1 inch	
file plus 1 inch	h border at top and bottom of your image and 1 inch on the sides.

Makerbot Replicator Z18	\$ 5,602.54
Makerbot Cart	964.87
Extra Extruder (Print Head)	172.92
2 Year Protection Plan	1,224.40
Subtotal:	\$7964.73
Next Engine 3D Scanner	2,795.000
Two Repurposed Computers	\$0.00
3D Scanner 3 Year Extended Warranty	295.00
Next Engine MultiDrive	895.00
HD Pro Scanner Software	995.00
20 Spools of Filament	267.12
Sketchup Pro – 2015 (Commercial)	590.00
1 Rhino 3D License	799.00
LC 1200 Line Conditioner	125.00
Subtotal:	\$6771.12

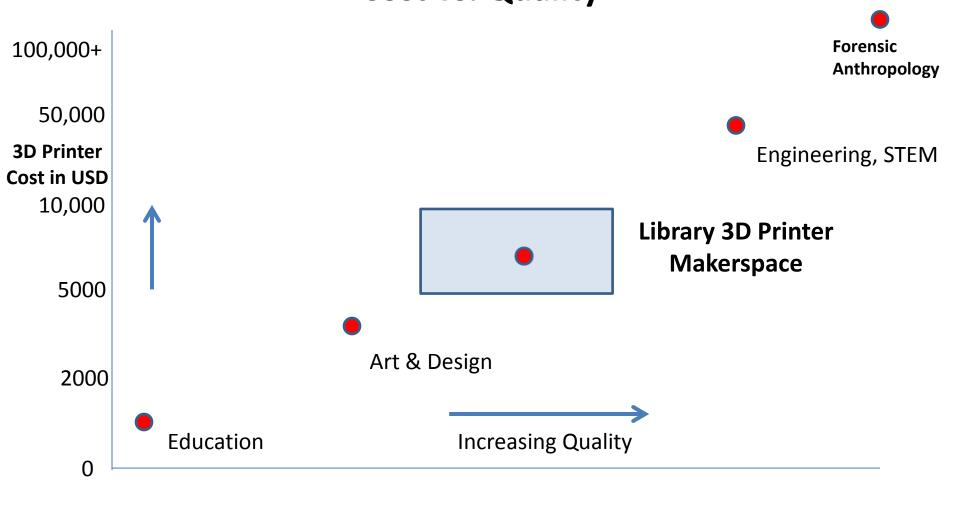
\$14,725.85





**Grand Total (Est):** 

# TXU 3D Printing Environmental Scan Cost vs. Quality



3D Printer Quality Resolution and Speed

### Alkek 25<sup>th</sup> Anniversary Fall 2015 Anniversary Events



• CDS Digital Projects: Football Negatives Flickr Site, Pedagogs 80's and 90's, 1st Fl. Digital Exhibit

### **Volunteers Needed:**

- Library Open House 25<sup>th</sup> Anniversary, Homecoming Day Saturday November 7<sup>th</sup>
- Re-enactment of Symbolic Library Move from Old Main to Alkek (September 23<sup>rd</sup> 10:00-11:30 am)

### Current CDS Summer/Fall Searches

- Head of Acquisitions (Chair: Paivi Rentz)
- Database Maintenance and Metadata Librarian (Chair: Sheila Torres-Blank)
- Simmons Cataloger, Special Collections (Chair: Karen Sigler)
- Timelines: Hopefully all hired by early Fall Semester
- New VPIT and AVP ITS to begin summer/Fall

### **Questions/Comments**